



Cambridge International Examinations

Cambridge International Advanced Subsidiary and Advanced Level

BIOLOGY 9700/11

Paper 1 Multiple Choice May/June 2018

1 hour

Additional Materials: Multiple Choice Answer Sheet

Soft clean eraser

Soft pencil (type B or HB is recommended)

READ THESE INSTRUCTIONS FIRST

Write in soft pencil.

Do not use staples, paper clips, glue or correction fluid.

Write your name, Centre number and candidate number on the Answer Sheet in the spaces provided unless this has been done for you.

DO NOT WRITE IN ANY BARCODES.

There are **forty** questions on this paper. Answer **all** questions. For each question there are four possible answers **A**, **B**, **C** and **D**.

Choose the **one** you consider correct and record your choice in **soft pencil** on the separate Answer Sheet.

Read the instructions on the Answer Sheet very carefully.

Each correct answer will score one mark. A mark will not be deducted for a wrong answer.

Any rough working should be done in this booklet.

Electronic calculators may be used.



1 Which statements about resolution and magnification are correct?

	rocalution	magnification
	resolution	magnification
A	the ability to distinguish between two separate objects that are very close together	the number of times larger an image is compared with the real size of the object
В	the clarity of the image formed by the microscope	the power of the microscope to focus on very small objects
С	the number of times larger an image is compared with the real size of the object	the ability to distinguish between two separate objects that are very close together
D	the power of the microscope to focus on very small objects	the clarity of the image formed by the microscope

2 An eyepiece graticule has a scale with 100 divisions. A stage micrometer has a scale with 50 divisions, each of which is 0.040 mm apart.

Using a $\times 40$ objective lens, the whole length of this stage micrometer scale lines up with 15 divisions of the eyepiece graticule.

What is the actual length of the 100 division scale of the eyepiece graticule?

- **A** 1.3 mm
- **B** 13 mm
- **C** 75 μm
- **D** $750 \mu m$

3 A prokaryotic cell which is $1 \mu m$ in diameter, is magnified 50 000 times in an electron micrograph.

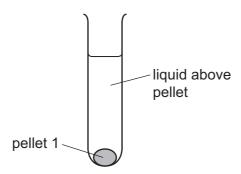
What is the diameter of the cell in the electron micrograph?

- **A** $5 \times 10^{-1} \, \text{mm}$
- $\textbf{B} \quad 5\times 10^{0}\,\text{mm}$
- \mathbf{C} 5 × 10¹ mm
- $\textbf{D} \quad 5 \times 10^2 \, \text{mm}$

4 A scientist carried out an experiment to separate cell structures in animal cells.

The cells were broken open to release the cell structures.

This extract was filtered into a centrifuge tube and then spun in a centrifuge. The heaviest cell structure sank to the bottom forming pellet 1, as shown in the diagram.



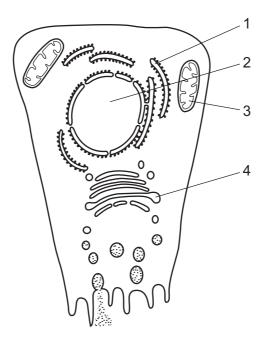
The liquid above pellet 1 was poured into a clean centrifuge tube and spun in the centrifuge at a higher speed to separate the next heaviest cell structure. This cell structure sank to the bottom, forming pellet 2.

This procedure was repeated twice more to obtain pellet 3 and pellet 4, each containing a single type of cell structure.

Which row shows the order in which the cell structures were collected?

	pellet 1	pellet 2	pellet 3	pellet 4
Α	nucleus	lysosomes	mitochondria	ribosomes
В	nucleus	mitochondria	lysosomes	ribosomes
С	ribosomes	lysosomes	mitochondria	nucleus
D	ribosomes	mitochondria	lysosomes	nucleus

Radioactively-labelled nucleotides are introduced into a cell. 5



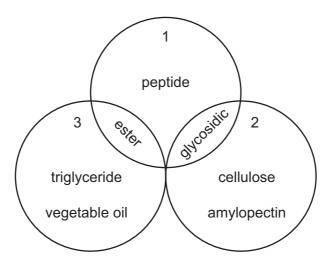
In which cell structures will the radioactivity first become concentrated?

- **A** 1 and 2
- **B** 1 and 4
- 2 and 3
- 3 and 4

- What is the general formula for amylose?
 - **A** $(C_5H_{10}O_5)_n$

- **B** $(C_5H_{10}O_6)_n$ **C** $(C_6H_{10}O_5)_n$ **D** $(C_6H_{12}O_6)_n$

7 The diagram shows relationships between some important molecules and bonds.



What is represented by circles numbered 1, 2 and 3?

	1	2	3
A	bonds formed by condensation	carbohydrates	lipids
В	bonds formed by condensation	lipids	carbohydrates
С	bonds formed by hydrolysis	carbohydrates	lipids
D	bonds formed by hydrolysis	lipids	carbohydrates

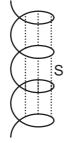
- 8 In unsaturated lipid molecules, where are double bonds located?
 - A between fatty acids and glycerol
 - B within fatty acids and within glycerol
 - C within fatty acids only
 - **D** within glycerol only

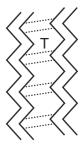
9 Phospholipids and triglycerides are important biological molecules.

Which properties are correct for these molecules?

	non-polar	partially hydrophobic
Α	phospholipid	phospholipid
В	phospholipid	triglyceride
С	triglyceride	phospholipid
D	triglyceride	triglyceride

10 The diagrams show two arrangements of amino acids in a protein.





Which row correctly names the bonds at S or T?

	ionic bond	hydrogen bond
A absent		S and T
В	S only	T only
C S and T		absent
D T only		S and T

11 Students were asked to highlight only the R groups of two ring-shaped amino acids.

Which pair of diagrams are correct for both amino acids?

Α

$$\begin{array}{c|c} H & O \\ H_2N^+ - C - C \\ \hline \\ H_2C & CH_2 \end{array}$$

В

$$\begin{array}{c|c}
H_{2}N^{+} & C & C \\
 & & & \\
H_{2}C & CH_{2} \\
 & & & \\
CH_{2}
\end{array}$$

С

D

$$\begin{array}{c|c} H & O \\ H_2N^+ - C - C \\ \hline H_2C & CH_2 \\ \hline CH_2 \end{array}$$

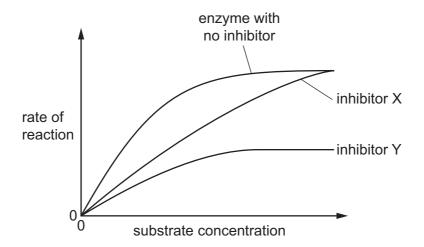
12 Which words from the table correctly complete the paragraph about enzymes?

When the pH of an environment is decreased below the optimum pH of an enzyme,1...... bonds between adjacent2..... groups, holding the3..... structure, are disrupted.

	1	2	3
Α	hydrogen and ionic	R	tertiary
В	hydrogen	hydroxyl	secondary
С	ionic and peptide	R	primary and tertiary
D	peptide	amine	primary

- **13** The effect of substrate concentration on an enzyme-catalysed reaction was measured in three different conditions:
 - with no inhibitor
 - with a competitive inhibitor
 - with a non-competitive inhibitor.

The graph shows the results.

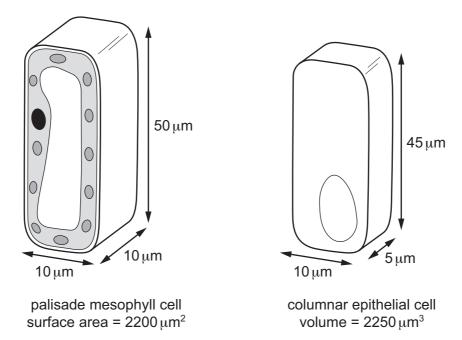


Which statement is correct?

- **A** X is a competitive inhibitor which binds to a site other than the active site of the enzyme.
- **B** X is a non-competitive inhibitor which has a similar shape to the active site of the enzyme.
- **C** Y is a competitive inhibitor which has a similar shape to the active site of the enzyme.
- **D** Y is a non-competitive inhibitor which binds to a site other than the active site of the enzyme.

14	Wh	ich stater	nents about the cell surface membrane are correct?					
		1	Channel pr	oteins allow wa	iter s	oluble ions an	d mole	ecules across the membrane.
		2	Glucose ca	an pass into the	cell	via carrier prot	teins.	
		3	Oxygen pa	sses freely thro	ugh	the membrane	as it i	s soluble in lipids.
		4	Some glyce	oproteins act as	anti	gens.		
	A	1, 2, 3 a	nd 4					
	В	1, 3 and	4 only					
	С	1 and 2	only					
	D	2, 3 and	4 only					
4-					· - ·	.		
15	vvn	ich of the	se teatures	increase the ef	ticier	icy of ion upta	ке ру а	a root hair ceil?
		1	many mito	chondria in the	cell			
		2	high conce	ntration of ions	in th	e vacuole		
		3	protein car	riers in the cell	surfa	ce membrane		
	A	1, 2 and	3 B	1 and 3 only	С	1 only	D	2 and 3 only
16	Wh	at can ind	crease the f	luidity of the cel	l surf	ace membran	e at lo	w temperatures?
		1	double bor	nds between car	rbon	atoms in the fa	atty ac	id chains
		2	cholesterol					
		3	fatty acids	having shorter	chain	S		
	Α	1, 2 and	3 B	1 and 3 only	С	1 only	D	2 and 3 only

17 The diagrams show the shape and size of two types of cell.



Which statement is correct about the palisade cell and epithelial cell shown in the diagrams?

- **A** An increase in surface area reduces the distance for gases to reach the centre of the cell.
- **B** The surface area of the palisade mesophyll cell is $500\,\mu\text{m}^2$ greater than the columnar epithelial cell.
- **C** The surface area to volume ratio is greater in the columnar epithelial cell than the palisade mesophyll cell.
- **D** The volume of the palisade mesophyll cell is $2500\,\mu\text{m}^3$ greater than that of the columnar epithelial cell.
- **18** A student observed the cells in the growing region (meristem) of an onion root and obtained the data shown.

stage	number of cells
interphase	886
prophase	73
metaphase	16
anaphase	14
telophase	11

Which percentage of cells contains chromosomes that appear as two chromatids?

A 7.3

B 8.9

C 95.9

D 97.5

19	Which	of these	events	are	part c	of mitosis?
----	-------	----------	--------	-----	--------	-------------

- 1 interphase
- 2 telophase
- 3 cytokinesis

A 1, 2 and 3

B 1 and 3 only

1 only

D 2 only

20 During which phase of the cell cycle does DNA replication take place?

A G₁

B G₂

СМ

D S

21 Which row is correct for guanine?

	has a double ring structure	is a purine	joins its complementary base with three hydrogen bonds	
Α	✓	✓	✓	key
В	✓	x	✓	✓ = correct
С	x	✓	×	x = incorrect
D	X	X	✓	

22 Meselsohn and Stahl investigated DNA in bacteria. They grew bacteria in a medium with only heavy nitrogen, ¹⁵N, until all of the bacterial DNA was heavy.

These bacteria were moved from a heavy nitrogen medium and cultured in a medium with only light nitrogen, ¹⁴N.

A sample of bacteria was collected from the first generation in the medium containing light nitrogen and their DNA was analysed.

Hybrid DNA contains both heavy and light DNA.


Which row shows the percentage of heavy DNA strands and the percentage of hybrid DNA molecules in the first generation produced in the medium containing light nitrogen?

	percentage of heavy DNA strands	percentage of hybrid DNA molecules
Α	25	50
В	50	50
С	50	100
D	75	100

23 Which is the correct DNA triplet on the original DNA template that codes for the amino acid histidine (His)?

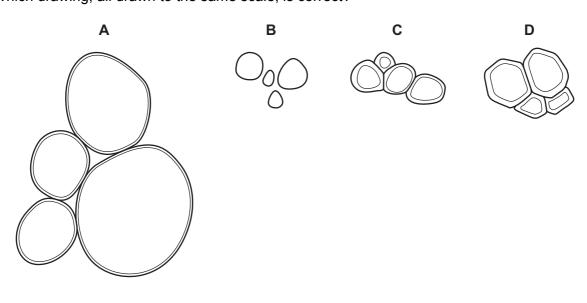
amino acid	anticodon
Ala	CGU
His	GUA
Ser	UCA

- A CAU B CGT C GTA D GUA
- **24** The photomicrograph shows tissues in a stained transverse section of a plant stem.

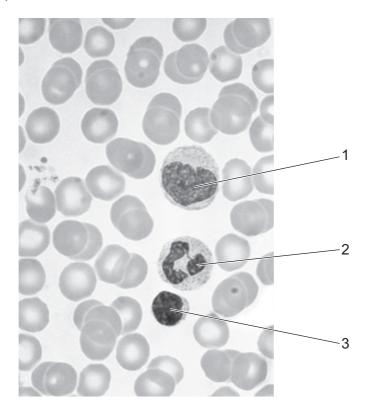


Students are asked to draw four adjacent xylem vessel elements.

Which drawing, all drawn to the same scale, is correct?



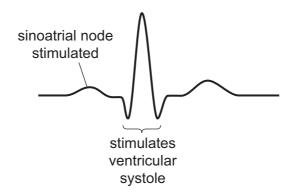
- 25 What is a function of the hairs (trichomes) on xerophytic leaves?
 - A adding a waterproof layer
 - **B** protecting the stomata
 - C reducing the surface area
 - **D** trapping a layer of moist air
- 26 Which features of companion cells are essential to their function?
 - 1 They are connected by plasmadesmata to the sieve tube elements.
 - 2 They have a thinner cell wall than a sieve tube element.
 - 3 They contain a nucleus and mitochondria.
 - **A** 1, 2 and 3 **B** 1 and 2 only **C** 1 and 3 only **D** 2 and 3 only
- 27 The photomicrograph shows a human blood smear.



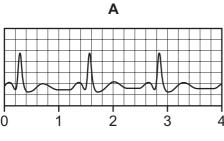
Which row identifies the labelled cells?

	1	2	3
Α	lymphocyte	monocyte	neutrophil
В	lymphocyte	neutrophil	monocyte
С	monocyte	lymphocyte	neutrophil
D	monocyte	neutrophil	lymphocyte

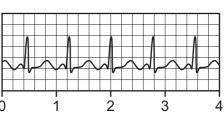
28 The diagram shows the changes in electrical activity in the heart muscle during one cardiac cycle. This is called an electrocardiograph (ECG).



Which electrocardiogram shows a rate of 75 beats per minute?

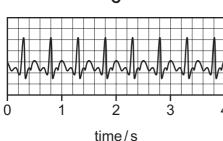


В



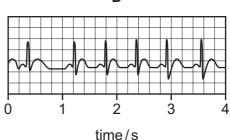
time/s





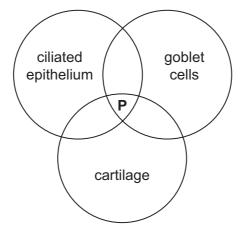
D

time/s



- 29 Which effect could be due to a reduced concentration of carbonic anhydrase?
 - Carbaminohaemoglobin concentrations will decrease.
 - В Less oxygen is released from oxyhaemoglobin for active tissues.
 - C The pH of the blood will be lowered.
 - The rate of dissociation of carbonic acid is increased. D

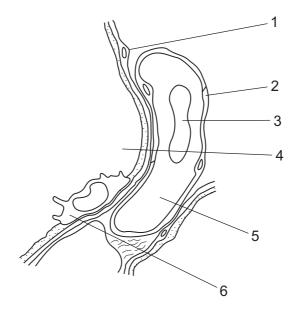
- 30 Which statement correctly compares blood plasma and tissue fluid in a healthy person?
 - A Blood plasma contains more protein than tissue fluid.
 - **B** Both blood plasma and tissue fluid contain red blood cells.
 - **C** Tissue fluid contains white blood cells whereas blood plasma does not.
 - **D** Tissue fluid is formed from blood plasma and is not returned to blood plasma.
- **31** The diagram shows three features found in tissues of the gas exchange system.



Which tubes of the gas exchange system could be represented at position **P** in the diagram?

	bronchus	bronchiole	trachea	
Α	✓	✓	✓	key
В	✓	✓	X	✓= yes
С	✓	×	✓	x = no
D	X X	1	1	

32 The diagram shows a magnified section of part of the lungs containing specialised tissues.



Which row is correct for structures labelled 1 to 6?

	contains high proportion of			
	carbonic HCO ₃ ⁻ ions		lysosomes	
Α	1	3	4	
В	2	4	5	
С	3	5	6	
D	4	6	1	

33 A short-term effect of smoking is a decreased blood supply to the fingers and toes.

Which component of cigarette smoke causes this effect?

- A carbon monoxide
- **B** carcinogens
- **C** nicotine
- **D** tar

34 The symptoms of two diseases are listed.

disease 1	disease 2		
coughing up blood	shortness of breath		
pain when breathing	difficulty breathing out		
loss of weight	fatigue		

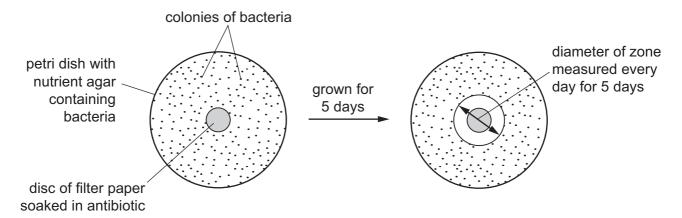
Which row identifies diseases 1 and 2?

	disease 1	disease 2		
Α	chronic bronchitis	emphysema		
В	emphysema	lung cancer		
С	lung cancer	chronic bronchitis		
D	lung cancer	emphysema		

- 35 Which statements about a non-infectious disease may be correct?
 - 1 It can result from a mutation.
 - 2 It can be transmitted by an insect vector.
 - 3 It can be transmitted from mother to child.

A 1, 2 and 3 **B** 1 and 2 only **C** 1 and 3 only **D** 2 and 3 only

36 The diagram shows one way of testing the effect of an antibiotic on bacteria.



The table shows the results of testing five different types of bacteria.

Zones of less than 13.0 mm show the presence of resistant bacteria.

type of	diameter of zone/mm				
bacteria	day 1	day 2	day 3	day 4	day 5
1	24.1	21.9	19.0	17.6	14.3
2	18.6	15.4	12.2	9.0	2.0
3	17.9	12.8	12.4	11.1	10.9
4	19.4	15.3	13.2	8.1	2.0
5	22.0	21.0	20.5	20.4	20.4

Which statement can be supported by this data?

- **A** All the types of bacteria become resistant to antibiotics over time.
- **B** Only types 2, 3 and 4 of the bacteria show resistance to the antibiotic.
- **C** The antibiotic can be used to treat types 1 and 3 only.
- **D** Type 5 of the bacteria can never become resistant to the antibiotic.

37 Some animals have genes that code for small peptides called cathelicidins. These peptides kill a wide range of bacteria by attaching to lipids in bacterial membranes, so weakening or disrupting them.

Scientists have produced a synthetic version of the cathelicidin that kills bacteria that are resistant to a number of antibiotics such as tetracycline.

Which pair of statements explain how this synthetic cathelicidin might help with the problem of antibiotic resistance?

- 1 It is synthetic so bacteria can never become resistant to it.
- 2 It could be used instead of tetracycline, allowing tetracycline resistance to be reduced.
- 3 The only way a bacterium could develop resistance to it is by altering all the lipids in its membranes.
- 4 It could be used to kill multidrug-resistant strains of bacteria for which there is no effective antibiotic.
- **A** 1 and 3 **B** 1 and 4 **C** 2 and 3 **D** 2 and 4
- **38** Hybridomas are used as a basis for the production of large numbers of monoclonal antibodies.

Which statement describes how hybridomas are made?

- **A** fusing activated T-lymphocytes with cancer cells
- **B** fusing B-lymphocytes with cancer cells
- **C** fusing memory cells with cancer cells
- **D** fusing T-lymphocytes with cancer cells
- **39** Which statement about the properties of the antigen binding sites in antibody molecules is correct?
 - **A** They are located on the light chains only.
 - **B** They have a hinge region to give flexibility for different antigens.
 - **C** They have binding sites for receptors on phagocytes.
 - **D** They have variable amino acid sequences for different antigens.

- **40** The statements describe ways in which different types of monoclonal antibodies can work.
 - 1 binding to proteins on cell surfaces and triggering the immune system
 - 2 blocking molecules on cell surfaces that inhibit T-cells
 - 3 blocking cell signalling receptors that trigger cell division
 - 4 blocking cell signalling receptors that trigger the immune response

Which types of monoclonal antibody could be used to treat cancer?

- **A** 1, 2, 3 and 4
- **B** 1, 2 and 3 only
- C 1 and 4 only
- D 2, 3 and 4 only

Permission to reproduce items where third-party owned material protected by copyright is included has been sought and cleared where possible. Every reasonable effort has been made by the publisher (UCLES) to trace copyright holders, but if any items requiring clearance have unwittingly been included, the publisher will be pleased to make amends at the earliest possible opportunity.

To avoid the issue of disclosure of answer-related information to candidates, all copyright acknowledgements are reproduced online in the Cambridge International Examinations Copyright Acknowledgements Booklet. This is produced for each series of examinations and is freely available to download at www.cie.org.uk after the live examination series.

Cambridge International Examinations is part of the Cambridge Assessment Group. Cambridge Assessment is the brand name of University of Cambridge Local Examinations Syndicate (UCLES), which is itself a department of the University of Cambridge.